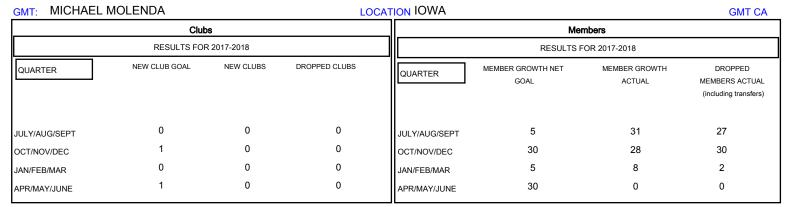
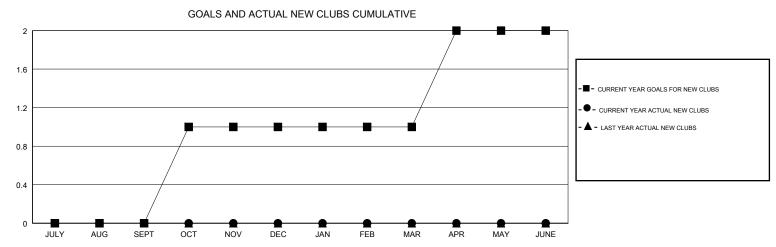


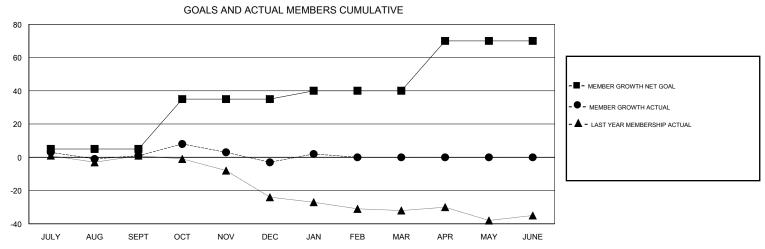
MONTHLY MEMBERSHIP PROGRESS REPORT

District 9 EC

Results as of: 01/31/2018







DROPPED CLUBS: 0 DROPPED MEMBERS		25 CLUBS OF 44 ADDED 1 OR MORE NEW MEMBERS	GENDER DISTRIBUTION MALE 974 (71.94%) FEMALE 380 (28.06%) Women Percentage Fiscal Year Goal: 30%	
DECEASED	11	CLICK HERE FOR CUMULATIVE MEMBERSHIP DATA	TOTAL FAMILY UNIT MEMBERS	329
CLUB CANCELLED	0		FAMILY MEMBERS PAYING HALF 16	167
OTHER	48		DUES	107
TOTAL	59		1	